SCHOOL FOR ALL SEASONS

CHANGE & RESILIENCE IN DUBAI'S PRIVATE EDUCATION SECTOR

PRIVATE SCHOOLS LANDSCAPE 2020-21

AUTUMN EDITION

This year's private schools landscape is a little different, because this year has been very different. To respond to recent changes, we'll be updating this data again in the coming winter and spring. The data in this infographic is accurate as of November 1 2020.

"Never stop learning. Education shapes life and whoever stops learning, stops living."





MODES OF LEARNING

210 6 NEW 4 CLOSED SCHOOLS OR MERGED

Sheikh Mohammed bin Rashid Al Maktourn





279,191 135,521 GIRLS STUDENTS 143,670 BOYS 😚



14% INCREASE IN ENROLMENT AT THESE SCHOOLS IN THE LAST ACADEMIC YEAR

30 NEW SCHOOLS

NEW SCHOOLS

Student enrolment: Grades 1 to 12

Compared with 2019/20







(A COMBINATION OF DISTANCE & FACE-TO-FACE LEARNING)

FOLLOWING THE RULES

The KHDA team makes daily visits to schools to make sure they're following Dubai Government health & safety guidance that keep students, staff and parents safe, healthy & happy at school.

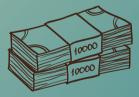
STUDENTS BY CURRICULUM

CURRICULUM	TOTAL STUDENTS
υĸ	106,773
INDIAN	73,990
υS	44,971
IB	17,822
MOE	13,331
FRENCH	6,620
sABIs	6,482
PHILIPPINE	3,371
PAKISTAN	2,428
IRANIAN	1,891
GERMAN	735
IAT	438
RUSSIAN	155
CHINESE	102

JAPANESE

SURPRISE VISITS TO SCHOOLS BY THE KHDA TEAM IN SEPT & OCT 2020

88% OF SCHOOLS FOLLOWING ALL THE RULES & GUIDANCE



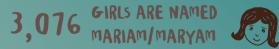
50% STUDENTS PAY LESS THAN 20K


AED29,953 AVERAGE TUITION FEES PAID



14,947 Boys ARE NAMED MOHAMMED/MUHAMMED









@KHDADUBAI 🥵 /KHDAOFFICIAL

PROPORTION OF TOTAL

29.1%

17.7%

9.5%

5.1%

4.1%

4.7%

4.1%

3.8%

3.6%

17.6%

SYRIAN ARAB REPUBLIC

666666

TOP NATIONALITIES OF TEACHERS

TOTAL

TEACHERS

5,965

3,620

1,937

1,052

962

960

846

182

128

3,602

LEBANON

NATIONALITY

INDIA

UNITED KINGDOM

EGYPT

PHILIPPINES

IRELAND

PAKISTAN

JORDAN

OTHER